

Good health & well-being

2015-2019 **Output, Impact, Collaboration**

Research supporting SDG3 has grown since 2015, with a compound annual growth rate of 0.9% compared to nearly 3.5% for research in all fields.

The US produces the most research supporting SDG3, and Italy. Eight of the 10 most prolific locations are high income locations (accounting for more than 2.2 million publications); one is an upper-middle income locations (China) and one is a lower-middle income location (India). No low income locations

The top five locations for which research on SDG3 represents the largest share of their research portfolio

International collaboration yielded 21% of research on SDG3. High income locations collaborated with low income locations on 2% of their total SDG3 income locations came from collaboration with high income locations.

As a measure of academic impact measured by citation, the field weighted citation impact (FWCI) for SDG3 research was above average every year,

\bigcirc RELX SDG Resource Centre

This analysis builds on Elsevier's Sustainability Science in a Global Landscape report, which was released in 2015 to coincide with the launch of the SDGs. See a <u>2017 update</u> on key findings on the <u>RELX SDG Resource Centre</u>. Help us to provide insight into SDG research. Click here to review the research

See the methodology and definitions

RELX and the RE symbol are trademarks of RELX Group plc, used under license. Elsevier is a registered trademark of Elsevier B.V. © 2020 RELX Sources: Scopus®

3,349,291

Publications in period

74.6%

Publications from high-income locations

0.4%

of Publications from low-income locations

20.9%

Publications with international collaboration

2.5%

0.9%

Compound Annual

Growth Rate in the period

Academic corporate collaboration

1.16

Field-Weighted Citation Impact

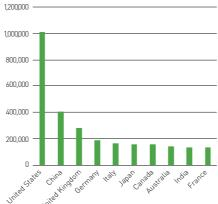
What is FWCI?

Field-weighted citation impact is an indicator of scholarly impact based on the number of times the publication was cited in other research. An FWCI of above 1.0 indicates the impact is above the normalised average

Top 10 locations by publication

Top 10 locations by RAI

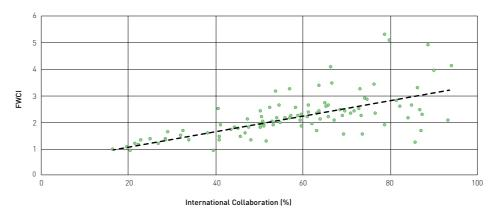
*(Relative Activity Index)



25

International collaboration

*Relative Activity Index is a measure of the proportion of the country's research output in the subject, relative to the proportion seen globally

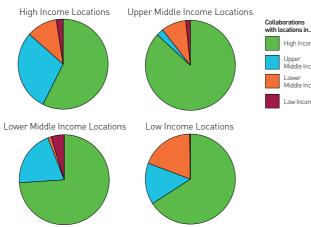


FI SEVIER

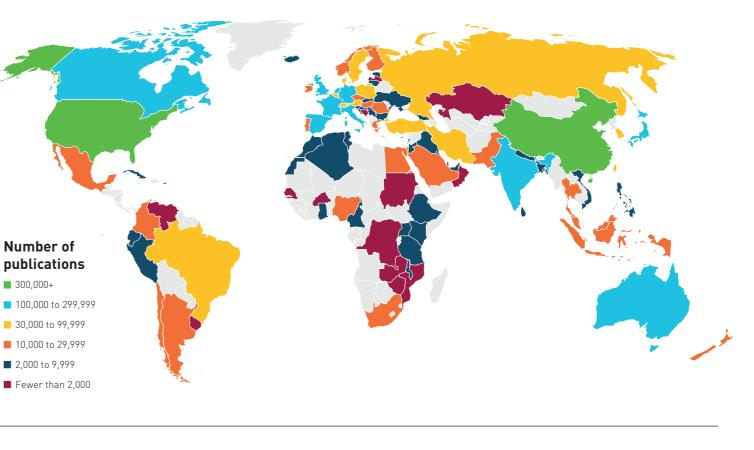
Key themes in SDG3 Research

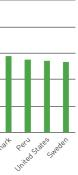
Chronic Obstructive Lung Disease Ovarian Neonlasm Ovarian Neopiasm Pancreatic Neopiasm Debesity Tuberculosis Colorectal Neoplasm Primary Care Prostatic Neoplasm Chronic Kidney Failure Exercise Metastasis Breast Neoplasm Lung Neoplasm Cancer Stomach Neoplasm Microrna Stow Save Step Fatty Liver Systematic Review Diabete Radiotherapy Liver Cell Carcinoma Pediatric Non-small Cell Lung Carcinoma Oncology Non Insulin Dependent Diabete Mellitu Ergocalciferol

International collaboration between income groups by location

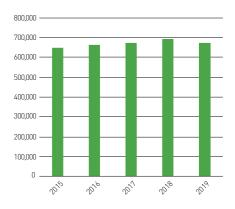


and research impact





Volume of publications supporting SDG3



Top 10 locations for corporateacademic collaboration

