Reduced Inequalities

2015-2019 Output, Impact, Collaboration

Research supporting SDG10 has grown since 2015, with a compound annual growth rate of 4.2% compared to nearly 3.5% for research in all fields.

The US produces the most research supporting SDG10, followed by the United Kingdom, Germany, China and Canada. Eight of the 10 most prolific locations are high income locations (accounting for more than 31,700 publications); one is an upper-middle income location (China) and one is a lower-middle income location (India). No low income locations featured in the top 50.

The top five locations for which research on SDG10 represents the largest share of their research portfolio are Ghana, Luxembourg, South Africa, Lithuania and Kenya.

International collaboration yielded 20% of research on SDG10. High income locations collaborated with low income locations on 2% of their total SDG10 research, while nearly 65% of the related output from low income locations came from collaboration with high income locations.

As a measure of academic impact measured by citation, the field weighted citation impact (FWCI) for SDG10 research was above average every year, with an average of 1.14 over the period.

RELX SDG Resource Centre



This analysis builds on Elsevier's Sustainability Science in a Global Landscape report, which was released in 2015 to coincide with the launch of the SDGs. See a 2017 update on key findings on the RELX SDG Resource Centre. Help us to provide insight into SDG research. Click here to review the research

See the methodology and definitions

RELX and the RE symbol are trademarks of RELX Group plc, used under license Elsevier is a registered trademark of Elsevier B.V. © 2020 RELX Sources: Scopus® 47,227

Publications in period

Compound Annual Growth Rate in the period

4.2%

77.8%

Publications from high-income locations 0.8%

Academic corporate collaboration

0.3%

Publications from low-income locations

20.0%

Publications with

international

collaboration

1.14

Field-Weighted Citation Impact

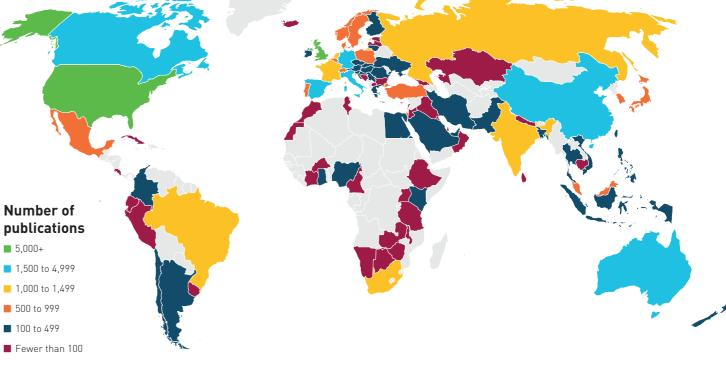
What is FWCI?

Field-weighted citation impact is an indicator of scholarly impact based on the number of times the publication was cited in other research. An FWCI of above 1.0 indicates the impact is above the normalised average





■ 100 to 499



Key themes in SDG10 Research

Inited State of America Immigration Policy Employment Social Exclusion Migrant Worker

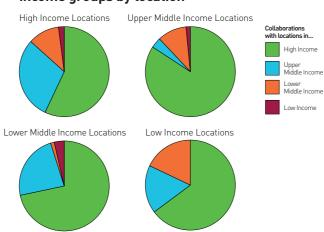
Employment Social Exclusion Migrant Worker

Employment Social Exclusion Migrant Worker

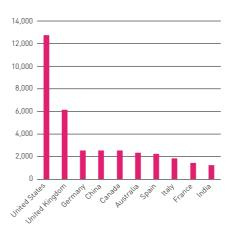
Employment Social Exclusion Migrant Worker Citizenship Foreign Direct Inve.

Migration Emigration and Income Economic City School Income Immunication Socioeconomic School Income Immunication Socioeconomic Socioeco Acculturation Income Inequality Socioeconomic Facto. Poverty of ocial Inequality Refugee out

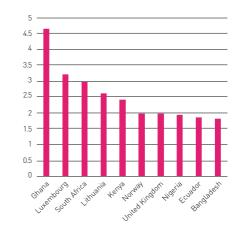
International collaboration between income groups by location



Top 10 locations by publication



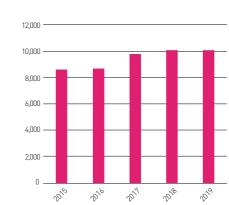
International collaboration and research impact



Top 10 locations by RAI

*(Relative Activity Index)

*Relative Activity Index is a measure of the proportion of the country's research output in the subject, relative to the proportion seen globally



Volume of publications

supporting SDG10

Top 10 locations for corporateacademic collaboration

